

EGT

SS Case Internal Brass Glycerin Filled Pressure Gauge Bourdon type (Two Part Connection System)

Special Features

- Stainless steel case & Brass measuring system
- Rugged construction
- liquid filled as Standard (Dry Case Optional)
- Standard followed in general EN 837-1

Application

- Engine compressors
- Diesel engines
- Equipments
- Pumps
- Hydraulic
- Hydro-cleaning machines
- Refrigerating plants and gaseous / liquid media that will not obstruct the pressure system.

CE

Specifications

Standard Version : 40mm, 50 mm, 63 mm & 80 mm

Standard Version : 40mm,	50 mm, 6	3 mm & 80 mm
Accuracy	:	± 1.6% of F.S.
Ambient temperature	:	- 25°C to + 65°C
Process temperature	:	Max 180°C Without Glycerin Filled if Glycerin Filled Max Temperature 100°C
Operating pressure	:	75 % of Scale Value
Over pressure limit	:	≤ 100 bar : 125% of Max. Scale Value
	:	> 100 to \leq 600 bar \therefore 115% of Max. Scale Value
Case & Bezel	:	AISI 304 SS Crimped Bezel
Socket	:	BRASS
Bourdon	:	BRASS Upto 35 Bar & Above SS 316L
Movement	:	Brass Plated
Joints	:	Brass to Brass Soft Solder & SS to Brass Silver Brazing
Protection	:	IP 68
Dial	:	Aluminium, black graduation on white background
Pointer	:	Black Coloured, Fixed
Window	:	Plexi Glass
Filling Plug	:	Neoprene
Gasket	:	Neoprene / Silicon rubber
Dampening Liquids	:	Glycerin 99.7%
Ambient Temperature	:	Maximum 65°C
Process Temperature	:	Maximum 100°C

Dry but fillable version (option DFG)

Fillable Dampening Liquid	:	Glycerin 99.7%
Ambient Temperature	:	(-) to 65°C
Process Temperature	:	Maximum 65°C
Other Features	:	Refer Specification of Standard Version

Temperature effect:

The variation of indication caused by effects of temperature is to be calculated by below formula; which is to be added in the specified accuracy while measurement :- Formula : $\pm 0.04 \times (t2 - t1) \%$ of F. S. where t1 = reference temperature (+20°C) and t2 = ambient temperature in °C.



EGT

SS Case Internal Brass Glycerin Filled Pressure Gauge Bourdon type (Two Part Connection System)

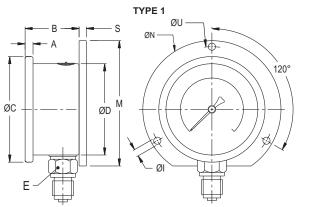
TYPE 2

В

– A

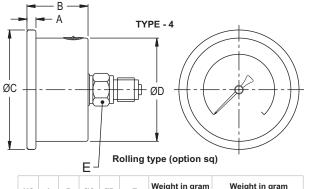
ØC

Dimensions - standard version

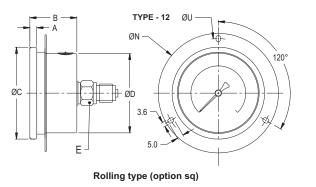


Crimped Type Bezel (Standard)

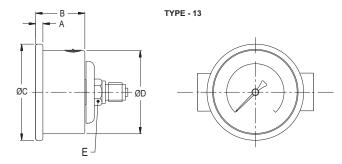
NS	A	в	øc	ØD	Е	s	ØN	ØI	øυ	м	Weight in gram (With Box)	Weight in gram (With Glycerin & Box)
63	6.5	30.5	69	62.5	A/F 14	7	86	3.6	75	80	190.0	250.0



NS	Α	в	øc	ØD	Е	(With Box)	(With Glycerin & Box)
40	5	26.5	40.0	41.6	A/F 12	100.0	140.0
50	4.5	29	57.5	51.5	A/F 14	117.0	167.0
63	6.5	30.5	69	62.5	A/F 14	170.0	230.0



NS	A	в	øc	ØD	Е	ØN	ØU	Weight in gram (With Box)	Weight in gram (With Glycerin & Box)
63	6.5	30.5	69	62.5	A/F 14	86	75	220.0	280.0



Rolling type (standard)

NS	A	в	øc	ØD	Е	Weight in gram (With Box)	Weight in gram (With Glycerin & Box)
50	5	29	57	51.5	A/F 14	180.0	240.0
63	6.5	30.5	69	62.5	A/F 14	210.0	270.0

Notes : • Drawings are not to scale. • All Dimensions are in mm . • NS = Nominal size

• Weights mentioned are approximate and for standard product. Weight can be different after selection of options.

ØD

			R	olling	д Туре	(option Sq)	
NS	A	в	øc	ØD	Е	Weight in gram (With Box)	Weight in gram (With Glycerin & Box)
40*	5	26.5	49.0	41.6	A/F 12	90.0	130.0
50	5	29	57.5	51.5	A/F 14	125.0	185.0
63	6.5	30.5	69	62.5	A/F 14	140.0	200.0



EGT

SS Case Internal Brass Glycerin Filled Pressure Gauge Bourdon type (Two Part Connection System)

Range Table

Note : We offer Pressure ranges, Vacuum ranges and Compound ranges in Scales like kPa, MPa, bar, psi, kg/cm²& Dual Scale like kPa with psi, kPa with bar, bar with psi or scales as per the requirement can be provided on request. Following are the example tables for kg/cm²& psi scales.

inge with nominal sizes					
ominal size					
ange (psi with kg/cm)		40 mm	50 mm	63 mm	80 mm
psi	kg/cm²				
-30 inHg / 0	-760 mmHg / 0	v	~	<i>v</i>	~
0/15 psi	0/1 kg/cm ²	~	v	~	~
0/30 psi	0/2 kg/cm ²	~	~	~	~
0/60 psi	0/4 kg/cm ²	~	~	~	~
0/100 psi	0/7 kg/cm ²	~	~	~	~
0/150 psi	0/10 kg/cm ²	~	~	~	~
0/230 psi	0/16 kg/cm ²	~	~	~	~
0/300 psi	0/20 kg/cm ²	~	~	~	~
0/400 psi	0/28 kg/cm ²	v	~	~	~
0/500 psi	0/35 kg/cm ²	v	~	v	~
0/600 psi	0/42 kg/cm ²	v	~	v	~
0/1000 psi	0/70 kg/cm ²	v	~	v	~
0/1500 psi	0/100kg/cm ²	v	~	v	~
0/2300 psi	0/160 kg/cm ²	v	~	v	v
0/3000 psi	0/200 kg/cm ²	 ✓ 	v	v	~
0/4000 psi	0/280 kg/cm ²	 ✓ 	V	v	~
0/5000 psi	0/350 kg/cm ²	 ✓ 	v	v	~
0/6000 psi	0/400 kg/cm ²	v	~	 	~
- 30inHg /30	- 1/2 kg/cm²	×	~	<i>v</i>	~
- 30inHg /60	- 1/4 kg/cm ²	×	~	~	~
- 30inHg /100	- 1/7 kg/cm ²	×	~	~	~
- 30inHg /150	- 1/10 kg/cm ²	×	~	~	~
- 30inHg /200	- 1/14 kg/cm²	×	~	~	~
- 30inHg /300	- 1/21 kg/cm²	×	~	~	v

Accessories (refer datasheet for complete specifications)

GC	Gauge cock	SN	Snubber
GS	Overload protector (gauge saver)**	SP	Siphon
*	Needle valve	СТ	Cooling tower

* Refer catalogue for Valves & Manifolds ** F

** For Pressure Ranges.



FGT

SS Case Internal Brass Glycerin Filled Pressure Gauge Bourdon type (Two Part Connection System)

	_	-	
 ow		0 70	hor
0 **			161

low To	o Order						Examp
asic M	lodel						EGT
ode							_
omina	Il Size		15	20	25	30	
			40 mm	50 mm	63 mm	80 mm	XX
pe of	Mounting						
1	Wall/ surface/ projection mounting With botto	m entry	×	×	V	V	
2	Direct bottom entry				V	~	х
4	Direct center back entry		~	~	~	~	OR
12	Center back entry with front flange		×	~	~	×	XX
13	Center back entry with mounting bracket		×	~	V	×	
16	Center back entry with Front Flange & With r (Type 12 & 13 Combine)	nounting bracket		~	~	×	_
auge	Connection	Nominal Size	> 15	20	25	30	_
BM	1/8" BSP (M)		V	v	~	×	
NM	1/8" NPT (M)		×	~	~	×	
ТМ	1/8" BSPT (M)		~	~	~	×	
BM	1⁄4" BSP (M)		×*	~	~	×	
NM	1⁄4" NPT (M)		×	~	~	×	XXX
тм	1⁄4" BSPT (M)		×	~	~	×	
BM	3/8" BSP (M)		×	×*	×	~	
NM	3/8" NPT (M)		×	×*	×*	~	
тм	3/8" BSPT(M)		×	×*	×*	~	
BM	1⁄2" BSP (M)		×	×*	×*	×*	
NM	1⁄2" NPT (M)		×	×*	×* ×*	×* ×*	
ТМ	1⁄2" BSPT (M)		×	×	×*	×*	_
	connections will be provided on request. Cons	sult factory for mi	nimum order quan	ntity, price & de	elivery.		
ange efer ra	inge table						0/10 kg/cn
ptiona	al Extras						_
CDD	Custom designed dial	HLT	Helium leak test				
oxs	Oxygen service (for dry version)	MDJ	Movement with d	ampening jelly	/ #		
DFG	Dry but Field Fallible liquid glycerine						
DFS	Dry but Field Fallible liquid silicon oil ***						
LSI	Dampening liquid silicon oil filled ***						XXX
мтс	Material test certificates ****						
TRC	Calibration certificate traceable to National / International standards						
Applic	able for NS 63 mm Only.	*** Gasket & Fill	ing Plug of Viton.				

**** Material test certificates will be provided for wetted parts only with chemical composition testing. For others, please consult factory.

Ordering Example: EGT - XX - X OR XX - XXX - 0/10 kg/cm² - XXX

For other optional items, please contact factory for delivery and minimum quantity of order.

Note : Specifications and dimensions given in this product catalogue represents the state of engineering at the time of printing. Modifications may take place and materials specified may be replaced by others without prior notice.